RF28K9380SR

28 cu. ft. 4-Door Flex™ Refrigerator

Features

- Food Showcase Door
- Metal Cooling
- FlexZone[™]
- Triple Cooling System
- Ice Master Ice Maker in the Refrigerator
- Surface LED Lighting
- Fingerprint-Proof Coating
- Large Capacity 28 cu. ft.
- ENERGY STAR®-Compliant
- Stainless-Look Display
- Stainless Steel Accents on Interior Shelving and Door Bins
- Tempered Glass Spill-Proof Shelves
- EZ Slide-Out Shelves in Freezer and FlexZone™
- Flip-Up Shelf
- Gallon Door Bin

Convenience

- Door Alarm
- Water Filter Indicator







Food Showcase Door with Metal Cooling



FlexZone™

Available Colors



Stainless Steel (shown)



Black Stainless Steel

Signature Features

FOOD SHOWCASE DOOR

• Innovative food showcase design that gives easy access to on-the-go items such as drinks and condiments.

METAL COOLING

• Stainless steel paneling locks in cold and seals in freshness while maintaining consistent temperature throughout the refrigerator.

FLEXZONE™

- Flexible, bottom-right door changes to a fridge or freezer, maximizing fresh food storage space.
- \bullet Four customizable fridge temperature settings: Cool at 41°F, Chilled at 30°F, Soft Freeze at 23°F, and Frozen at -8°F–5°F.

TRIPLE COOLING

- Premium cooling system provides precise temperature control in all three zones, using two compressors and three evaporators, an industry first,¹ for ultimate freshness.
- ¹ Among consumer-grade freestanding refrigerators.

RF28K9380SR

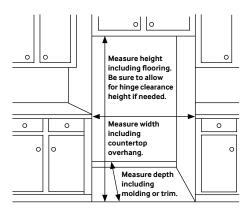
28 cu. ft. 4-Door Flex™ Refrigerator

Installing Your Refrigerator

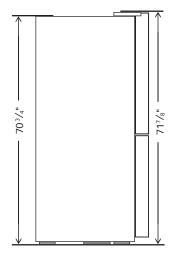
- 1. Measure the height, width and depth of the opening, making sure to include baseboards, molding tile, countertop overhang, etc. Check to be sure there is enough room to open the door (consider walls, islands or other obstacles when measuring).
- 2. Refer to illustration below to determine dimensions.
- 3. Allow 2.5" of clearance on hinge side of refrigerator when installing next to a wall where handle may make contact.
- 4. Allow 1" minimum clearance at rear for proper air circulation and water/electrical connections. Allow a 3/8" minimum clearance at sides and top for ease of installation.
- 5. Ensure each door and entryway in the home is wide enough for the refrigerator to be moved through easily.

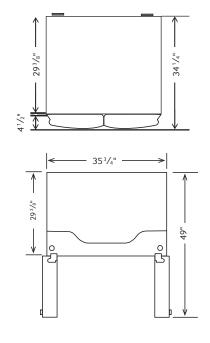
For optimal usage and to be able to open refrigerator doors completely, do not install next to a wall.

Please note: The following dimension and cutout information is for planning purposes only. For complete installation details, consult manual packed with product, or download manual online at samsung.com.



Dimensions





Total Capacity: 27.8 cu. ft.

Refrigerator: 16.3 cu. ft.

- Food Showcase Door
- Premium External Filtered Water and Ice Dispenser (Crushed or Cubed Ice)
- Ice Master Ice Maker
- 2 Clear Crispers
- Gallon Door Bin
- 5 Tempered Glass Spill-Proof Shelves
 - 1 Slide-In
 - 1 Flip-Up
 - 3 Fixed
- Wine Rack
- Surface LED Lighting

FlexZone™: 5.75 cu. ft.

- 1 EZ Slide-Out Shelf
- 2 Drawers
- 4 Temperature Zones:
 - -41°F
 - -30°F
 - -23°F
 - --8°F-5°F
- Surface LED Lighting

Freezer: 5.75 cu. ft.

- 1 EZ Slide-Out Shelf
- 2 Freezer Drawers
- Surface LED Lighting

Accessories

Water Filter: HAF-CIN/EXP

One (1) Year Parts and Labor on Refrigerator Five (5) Years Parts and Labor on Sealed Refrigeration System Only* Ten (10) Years Parts and Five (5) Years Labor on Digital Inverter Compressor

*Compressor, evaporator, condenser, drier, connecting tubing.

Product Dimensions & Weight

Dimensions (WxHxD with hinges, handles and doors): $35^{3}/_{4}$ " x $71^{7}/_{8}$ " x $34^{1}/_{4}$ "

Dimensions (WxHxD without hinges and door): $35^{3}/_{4}$ " x $70^{3}/_{4}$ " x $29^{3}/_{8}$ "

Dimensions (WxHxD with hinge and door, no handle): $35^{3}/_{4}$ " x $71^{7}/_{8}$ " x $34^{1}/_{4}$ "

Weight: 427.6 lbs.

Shipping Dimensions & Weight (WxHxD) Dimensions: $38^{5}/_{16}$ " x 78" x $36^{1}/_{4}$ "

Weight: 471.8 lbs.

UPC Code Color Model# RF28K9380SR 887276144412 Stainless Steel Black Stainless Steel RF28K9380SG 887276144405