## WF45T6000AW

## SAMSUNG

# Samsung 4.5 cu. ft. Front Load Washer with Vibration Reduction Technology+



### Signature Features

### 4.5 cu. ft. Capacity

• Fewer loads, less time in the laundry room and more time doing the things you love.

### Vibration Reduction Technology+

• Reduces noise and vibration for extra quiet washing.

### Self Clean+

• Eliminates 99% of bacteria<sup>1</sup> in the drum.

### Available Color

White



Vibration Reduction Technology+



Self Clean+

### Features

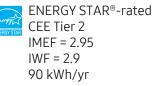
- 4.5 cu. ft. Capacity
- Vibration Reduction Technology+
- Self Clean+1
- Smart Care<sup>2</sup>
- Swirl+ Drum Interior
- Closet-Depth Fit<sup>3</sup>
- Stackable
- UL Certified
- 1200 RPM Maximum Spin Speed
- Direct Drive Motor

- 10 Preset Washing Cycles
- 6 Additional Washing Options
- 5 Temperature Levels
- LED Display: Ice Blue
- 24-Hour Delay End

### Convenience

- Child Lock
- Delay End
- Dispenser Trays: Main Wash, Softener, Bleach

### Rating





ADA Compliant<sup>4</sup>

<sup>&</sup>lt;sup>1</sup>Based on testing by Intertek of the Self Clean+ cycle on the WF6000R.

<sup>&</sup>lt;sup>2</sup>Requires Samsung Smart Washer/Dryer App. The Samsung Smart Washer/Dryer App supports Android OS 2.3.6 or later and iOS 3 or later for iPhone models. Samsung Smart Washer/Dryer App available in App Store and Play Store.

<sup>&</sup>lt;sup>3</sup>Designed to fit a 40" installation depth.

<sup>&</sup>lt;sup>4</sup>ADA Compliant when using 27" wide riser. (Riser model codes: WE272NV, WE272NW, WE272NC).

## WF45T6000AW

### SAMSUNG

Samsung 4.5 cu. ft. Front Load Washer with Vibration Reduction Technology+

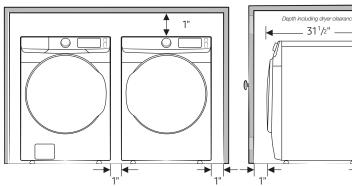
### Installation Specifications

If the washer and dryer are installed together or the dryer alone, the closet front must have two unobstructed air openings for a combined minimum total area of 72-inch<sup>2</sup> (see stacked build below). Your washer alone does not require a specific air opening. \*Required spacing (External exhaust elbow may require additional space.)

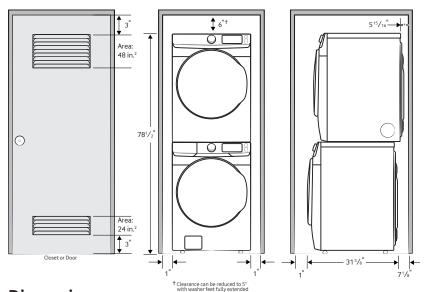
### 1. Alcove or closet installation

Minimum Clearance for Closet and Alcove Installations: **Recessed Area** 

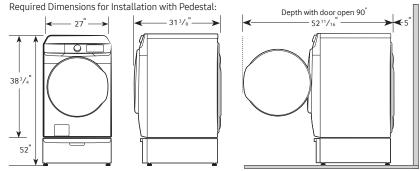
### Side View Confined



2. With stacked washer and dryer



### Dimensions



### 10 Preset Washing Cycles:

Normal, Heavy Duty, Bedding, Quick Wash, Permanent Press, Delicates, Whites, Activewear, Rinse and Spin, Self Clean+

### 6 Additional Washing Options:

Presoak, Delay End, Smart Care, Sound, Child Lock, Spin Only

**5 Temperature Levels:** Hot, Warmer, Warm, Cool, Cold

#### 5 Spin Speeds:

High, Medium High, Medium, Low, No Spin

### 5 Soil Levels:

Heavy, Medium Heavy, Normal, Medium Low, Light

**Dispenser Trays:** Main Wash, Softener, Bleach

### Warranty

One (1) Year Parts and Labor Three (3) Years Stainless Steel Tub (Part Only) Twenty (20) Years; Washing DIT (Digital Inverter Motor) Motor Part (Part Only)

### Product Dimensions & Weight (WxHxD)

Dimensions: 27" x 38<sup>3</sup>/<sub>4</sub>" x 31<sup>3</sup>/<sub>8</sub>" Weight: 200 lbs

### Shipping Dimensions & Weight (WxHxD)

Dimensions: 29<sup>3</sup>/<sub>8</sub>" x 42<sup>3</sup>/<sub>8</sub>" x 34<sup>1</sup>/<sub>8</sub>" Weight: 205 lbs

<b>Color</b> White	<b>Model #</b> WF45T6000AW	<b>UPC Code</b> 887276394794
<b>Matching Drye</b> White White	<b>r (Electric/Gas)</b> DVE45T6000W DVG45T6000W	887276412634 887276412641
<b>Matching Long</b> White White	Vent Dryer (Electri DVE45T6020W DVG45T6020W	<b>c/Gas)</b> 887276438153 887276438160
<b>Pedestal</b> White <b>Riser</b>	WE402NW	887276310152
White	WE272NW	887276197647
Accessories Stacking Kit	SKK-8K	887276344034

Actual color may vary. Design, specifications, and color availability are subject to change without notice. Non-metric weights and measurements are approximate.

©2023 Samsung Electronics America, Inc., 85 Challenger Road, Ridgefield Park, NJ 07660. Tel: 800-SAMSUNG. samsung.com. Samsung is a registered trademark of Samsung Electronics Co., Ltd.