# DVG50M7450P

# SAMSUNG

# Samsung Gas Dryer

7.4 cu. ft. Capacity DOE



## Signature Features

### Multi-Steam Technology

• Steam away wrinkles, odors, bacteria, and static.

### Eco Dry

• Uses up to 25% less energy for every load.

### Sensor Dry

• Optimizes the time and temperature to dry clothes thoroughly, avoiding heat damage.

### Available Color



Platinum



Multi-Steam Technology



Eco Dry

### Features

- Multi-Steam Technology
- Eco Dry
- Sensor Dry
- Smart Care
- 11 Preset Dry Cycles
- 7 Options
- 4 Temperature Settings
- Interior Drum Light
- 7.4 cu. ft. Capacity
- LED Display: Ice Blue
- Reversible See-Through Door
- Wrinkle Prevent Option
- 3-Way Venting
- Powder Coat Interior

# Convenience

- Child Lock
- Filter Check Indicator

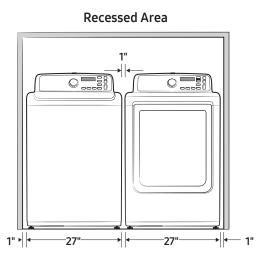
# DVG50M7450P

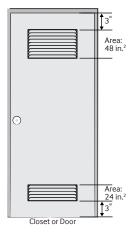
# Samsung Gas Dryer

7.4 cu. ft. Capacity DOE

# Installation Specifications

### Alcove or closet installation






# Minimum clearances for closets and alcoves:

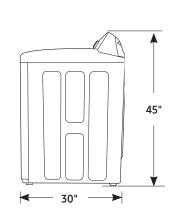
Sides – 1" Top – 17" Rear – 5" Closet Front – 2"

If the washer and dryer are installed together, the closet front must have at least a 72-inch<sup>2</sup> unobstructed air opening. Your washer alone does not require a specific air opening.

\*Required spacing (External exhaust elbow may require additional space.)

# Dimensions





### 3-Way Venting

#### 11 Preset Dry Cycles:

Steam Refresh, Steam Sanitize, Steam Wrinkle Away, Normal, Heavy Duty, Towels, Permanent Press, Bedding, Delicates, Time Dry, Quick Dry

#### 7 Options:

Wrinkle Prevent, Adjust Time (up), Adjust Time (down), Child Lock, Eco Dry, Smart Care, Drum Light

**4 Temperature Settings:** High, Medium, Low, Extra Low

**4 Dry Levels:** Very Dry, More Dry, Normal Dry, Damp Dry

**2 Sound Level Settings:** On/Off

Warranty One (1) Year Parts and Labor

**Product Dimensions & Weight (WxHxD)** Dimensions: 27" x 45" x 30" Weight: 121.3 lbs

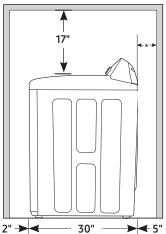
### Shipping Dimensions & Weight (WxHxD)

Dimensions: 29<sup>1</sup>/<sub>2</sub>" x 47<sup>3</sup>/<sub>4</sub>" x 31<sup>3</sup>/<sub>16</sub>" Weight: 130.1 lbs

<b>Gas</b> White	<b>Model #</b> DVG50M7450P	UPC Code 887276223681
<b>Electric</b> White	DVE50M7450P	887276223674
Matching \ White	<b>Vasher</b> WA50M7450AP	887276196404

Actual color may vary. Design, specifications, and color availability are subject to change without notice. Non-metric weights and measurements are approximate. ©2016 Samsung Electronics America, Inc. 85 Challenger Road, Ridgefield Park, NJ 07660. Tel: 800-SAMSUNG, samsung.com. Samsung is a registered trademark of Samsung Electronics Co., Ltd.

SAMSUNG



Side View Confined