Bespoke Smart Slide-In Induction Range 6.3 cu. ft. with Flex Duo™ & Ambient Edge Lighting™



## **Features**

- Flex Duo™
- Ambient Edge Lighting<sup>™</sup>
- Anti-Scratch Matte Glass Cooktop
- Air Sous Vide
- Air Fry, Tray Included
- Convection Vegetable
- Convection+
- 2.25" LCD
- Dual Noise Cancellation
- Self & Steam Clean
- Storage Drawer

#### Convenience

- Wi-Fi Connectivity
- Voice-Enabled
- Convection Auto Conversion
- Self & Steam Clean
- Hidden Bake Element
- Child Safety Lock
- Delay Start
- Auto Oven Light
- Kitchen Timer
- Sabbath Mode

## **Specifications**

## **Induction Cooktop**

- Right Front: 11" 2,400W, Boost 4,300W
- Left Front: 7" 1,800W, Boost 2,300W (Sync)
- Right Rear: 6" 1,200W, Boost 2,000W
- Left Rear: 7" 1,800W, Boost 2,300W (Sync)

#### Oven

- Upper Capacity: 3.4 cu. ft.
- Lower Capacity: 2.7 cu. ft.
- Convection Element/Heater
- Convection Bake
- Convection Roast
- Convection Vegetable
- Bake
- Variable Broil: Low/High
- Air Fry
- Air Sous Vide
- Keep Warm
- Bread Proof
- Dehydrate

### **Downloadable Oven Modes**

- Turkey
- Spare Rib
- Pizza & Naan
- Seafood
- Brownie

## **Available Color**



## **Dimensions**

Oven Interior Dimensions (WxHxD)

Dimensions:  $24^{13}/_{16}$ " x  $22^{7}/_{16}$ " x  $19^{3}/_{4}$ "

Product Dimensions (WxHxD)

Dimensions:  $29^{15}/_{16}$ " x 36"  $-36^3/_4$ " (Adj.) x  $28^7/_{16}$ "

Weight: 198.2 lbs

Shipping Dimensions & Weight (WxHxD)

Dimensions:  $33^{1}/_{16}$ " x  $41^{1}/_{8}$ " x  $30^{5}/_{16}$ "

Weight: 215.0 lbs

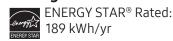
## Warranty

One (1) Year Parts and Labor

### **UPC**

Finish	Model #	UPC Code
Stainless Steel	NSI6DG9550SR	887276870908

## Rating

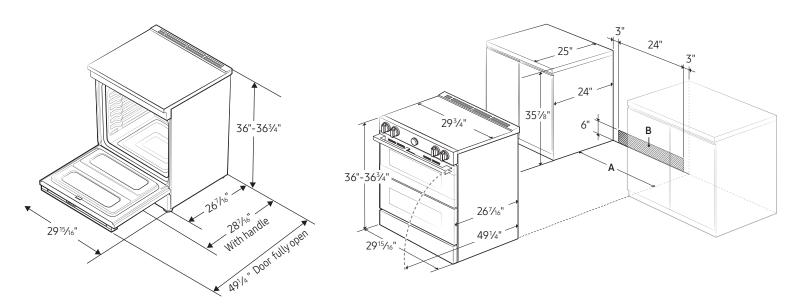




NSI6DG9550 SAMSUNG

Bespoke Smart Slide-In Induction Range 6.3 cu. ft. with Flex Duo™ & Ambient Edge Lighting™

# **Installation Specifications**

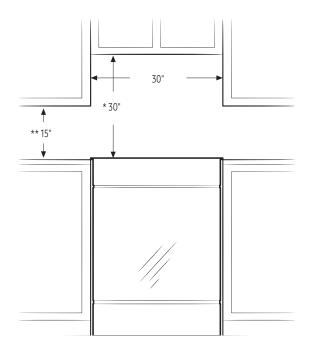


## **Electrical Requirements**

240V/208V/60 Hz 40 Amps

A: Cabinet opening minimum 30" B: Acceptable electrical outlet area

IMPORTANT: If your cabinets are over 363/4" high, you must install this range on a hard, heat-resistant support that raises the surface of the range so that it is about even with the countertop.



- \* 30" minimum clearance between the top of the cooking surface and the bottom of an unprotected wood or metal cabinet; or 24" minimum when the bottom of the wood or metal cabinet is protected by not less than 1/4" of flame retardant millboard covered with not less than no.28 MSG sheet steel, 0.015" stainless steel, 0.024" aluminum, or 0.020" copper.
- \*\*15" minimum between the countertop and the adjacent cabinet bottom.

IMPORTANT: Consult with Installation Manual for detailed instructions before installing. All ranges must be installed with the Anti-Tip device that is included.

