Bespoke Smart Slide-In Gas Range 6.0 cu. ft. with Precision Knobs



Features

- Precision Knobs
- Glass Touch Controls
- Self Clean
- Storage Drawer

Convenience

- Wi-Fi Connectivity
- Voice-Enabled
- Self Clean
- Hidden Bake Element
- Child Safety Lock
- Delay Start
- Auto Oven Light
- Kitchen Timer
- Sabbath Mode



Specifications

Black Enamel 5-Burner Cooktop

• Right Front: 17K BTU

• Left Front: 16K BTU

• Right Rear: 5K BTU

• Left Rear: 9.5K BTU

• Center (Round): 9.5K BTU

Oven

• Capacity: 6.0 cu. ft.

• Bake

• Variable Broil: Low/High

• Keep Warm

• Bread Proof

Available Colors



Stainless Steel NSG6DG8100SR



Matte Black Steel NSG6DG8100MT

Dimensions

Oven Interior Dimensions (WxHxD)

Dimensions: $24^{13}/_{16}$ " x $21^{5}/_{8}$ " x $19^{5}/_{8}$ "

Product Dimensions (WxHxD)

Dimensions: $29^{15}/_{16}$ " x $36^{1}/_{4}$ " - 37" (Adj.) x $27^{7}/_{8}$ "

Weight: 174.6 lbs:

Shipping Dimensions & Weight (WxHxD)

Dimensions: $33^{1}/_{16}$ " x $41^{1}/_{8}$ " x $30^{5}/_{16}$ "

Weight: 196.7 lbs

Warranty

One (1) Year Parts and Labor

UPC

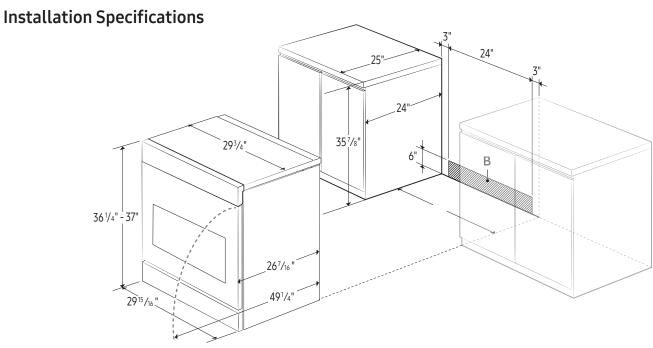
Finish	Model#	UPC Code
Stainless Steel	NSG6DG8100SR	887276817378
Matte Black Steel	NSG6DG8100MT	887276817361



NSG6DG8100

SAMSUNG

Bespoke Smart Slide-In Gas Range 6.0 cu. ft. with Precision Knobs



13" Overhead

Cabinet Depth

0'

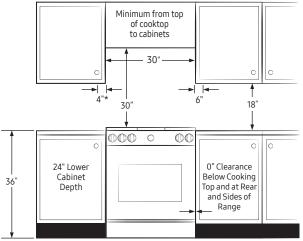
Electrical Requirements

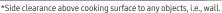
120V/60 Hz 20 Amps

A: Cabinet opening minimum 30" B: Acceptable electrical outlet area

IMPORTANT: If your cabinets are over 37" high, you must install this range on a hard, heat resistant support that raises the surface of the range so that it is about even with the countertop.

Installing Your Range





 $IMPORTANT: Consult\ with\ Installation\ Manual\ for\ detailed\ instructions\ before\ installing.$ All ranges must be installed with the Anti-Tip device that is included.

Recommended Locations for Gas Piping and Electrical Outlets

