5.1 cu. ft. Extra-Large Capacity Smart Front Load Washer with Vibration Reduction Technology+





- Extra-Large 5.1 cu. ft. Capacity
- Wi-Fi Connectivity with SmartThings1
- Vibration Reduction Technology+
- ENERGY STAR® Most Efficient
- 20-Year Motor Warranty
- Self Clean+
- Swirl+ Drum Interior
- Smart Care
- Flexible Installation
- ADA Compliant²
- Closet-Depth Fit³
- 12 Preset Washing Cycles
- 1200 RPM Maximum Spin Speed
- Digital Inverter Motor
- 7 Washing Options
- 5 Temperature Settings

Convenience

- Child Lock
- Dispenser Trays: Main Wash, Softener, Bleach

Ratings



CEE Tier 3 IMEF = 3.1 IWF = 2.9 95 kWh/yr

Electrical Requirements

120 V / 60 Hz 15 Amps



Specifications

12 Preset Washing Cycles:

Normal, Heavy Duty, Bedding, Quick Wash, Permanent Press, Delicates, Whites, Activewear, Towels, Rinse+Spin, Self Clean+, Downloads

6 Downloadable Washing Cycles:

Wool, Eco Cold, Colors, Outdoor, Denim, Power Rinse

7 Washing Options:

Pre Soak, Delay End, Smart Control, Smart Care, Spin Only, Sound Off, Child Lock

5 Temperature Settings:

Hot, Warmer, Warm, Cool, Cold

5 Spin Settings:

High, Medium High, Medium, Low, No Spin

Washer Model# **UPC Code** Brushed Black WF51CG8000AV 887276785295 White WF51CG8000AW 887276785301 Matching Electric Dryer Brushed Black DVE51CG8000V 887276783550 White DVE51CG8000W 887276783567 Matching Gas Dryer Brushed Black DVG51CG8000V 887276783598 White DVG51CG8000W 887276783604

Available Colors





5 Soil Settings:

Heavy, Medium Heavy, Normal, Medium Low, Light

Warranty

One (1) Year Parts and Labor Three (3) Years Stainless Steel Tub (Part Only) Twenty (20) Years; Washing DIT (Digital Inverter Motor) Motor Part (Part Only)

Product Dimensions & Weight (WxHxD)

Dimensions: $27" \times 38^{3}/_{4}" \times 33^{1}/_{2}"$ Weight: 216.1 lbs

Weigitt. 210.1 tbs

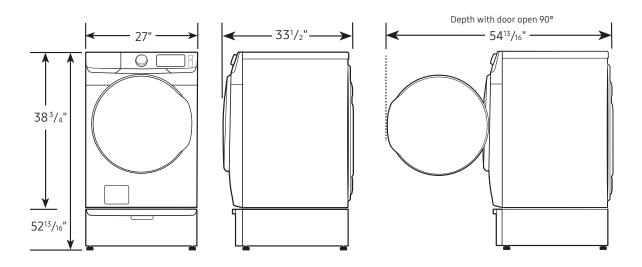
Shipping Dimensions & Weight (WxHxD)

Dimensions: 29³/₈" x 42³/₈" x 35³/₈"

Weight: 220.5 lbs

5.1 cu. ft. Extra-Large Capacity Smart Front Load Washer with Vibration Reduction Technology+

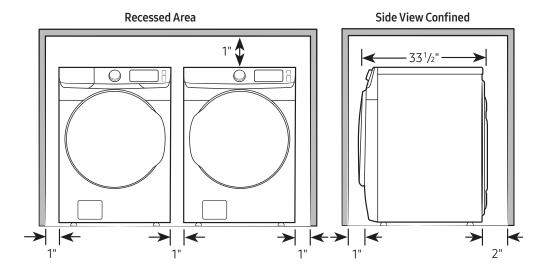
Required dimensions for installation with pedestal:



Installation Specifications - Side-by-Side

If the washer and dryer are installed together or the dryer alone, the closet front must have two unobstructed air openings for a combined minimum total area of 72-inch². Your washer alone does not require a specific air opening.

Alcove or closet installation Minimum clearance for closet and alcove installations:



Connection Dimensions

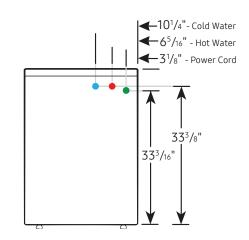
Back view of washer

LEGEND:

- Ocld Water Connection
- Hot Water Connection
- Power Cord

Actual color may vary. Design, specifications, and color availability are subject to change without notice. Non-metric weights and measurements are approximate.

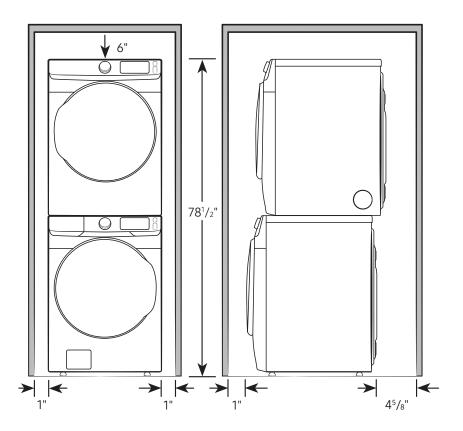
©2023 Samsung Electronics America, Inc., 85 Challenger Road, Ridgefield Park, NJ 07660. Tel: 800-SAMSUNG. samsung.com. Samsung is a registered trademark of Samsung Electronics Co., Ltd.



5.1 cu. ft. Extra-Large Capacity Smart Front Load Washer with Vibration Reduction Technology+

Installation Specifications - Stacked Pair

Clearances indicated are for stacked pairs. The closet front must have two unobstructed air openings for a combined minimum total area of 72-inch².



Connection Dimensions

Back and side views of stacked pair

LEGEND:

Ocld Water Connection

Hot Water Connection

Gas Connection

Actual color may vary. Design, specifications, and color availability are subject to change without notice. Non-metric weights and measurements are approximate.

©2023 Samsung Electronics America, Inc., 85 Challenger Road, Ridgefield Park, NJ 07660. Tel: 800-SAMSUNG. samsung.com. Samsung is a registered trademark of Samsung Electronics Co., Ltd.

