WH46DBH100GW

Bespoke AI Laundry Hub[™] 4.6 cu. ft. Large Capacity Single Unit Washer with Steam Wash and 7.6 cu. ft. Gas Dryer in White



Available Color

White

Washer Features

- Laundry Hub[™] with Easy Reach Control Panel
- 4.6 cu. ft. Large Capacity
- Wi-Fi Connectivity with SmartThings*
- Steam Wash
- 20-Year Motor Warranty**
- Energy Star[®] Certified
 AI Smart Dial
- Self Clean+
- 1200 RPM Maximum Spin Speed
- DIT Motor

Dryer Features

- Vent Sensor
- Sensor Dry
- Drum Light
- Lint Filter Alert
- Wi-Fi Connectivity with SmartThings*
- 2-Way Venting (Back, Left)
- Energy Star[®] Certified

Convenience

- Child Lock
- Filter Check Indicator
- Dispenser Trays: Main Wash, Bleach, Softener

| | Warr | anty | | | |
|---|---|--|---------|--------------|--|
| Washer | | Dryer | | | |
| One (1) Year Parts and Labor Three (3) Years Stainless Steel Tub (Part Only) Twenty (20) Years Washing DIT (Digital Inverter Motor) Motor Part (Part Only) | | One (1) Year Parts and Labor | | | |
| Di | imensions (W> | (HxD) & We | ight | | |
| Product Dimensions | 27" x 74 ⁷ / ₁₆ " x | 27" x 74 ⁷ / ₁₆ " x 31 ³ / ₈ " | | | |
| Product Weight | 319.7 lbs | 319.7 lbs | | | |
| Shipping Dimensions | 29 ³ /8" x 81 ¹⁵ / | 29 ³ /8" x 81 ¹⁵ / ₁₆ " x 34 ¹ /8" | | | |
| Shipping Weight | 330.7 lbs | 330.7 lbs | | | |
| | UF | PC | | | |
| White with Gas Dryer | WH46DBH | WH46DBH100GW | | 887276814513 | |
| White with Electric Dryer | WH46DBH | H100EW | | 887276814490 | |
| Optional Vent Kit | DV-2 | DV-2A | | 887276146416 | |
| Gas to Propane Converter Kit | LPKI | LPKIT-4 | | 887276352787 | |
| | Washer Cycl | es/Settinas | 5 | | |
| 23 Total Washing Cycles | Wool, Towels, Spin Only, Out | Normal, Heavy Duty, Bedding, Perm Press, Delicates, Activewear, Wool, Towels, Eco Cold, Rinse + Spin, Self Clean+, Small Load, Colors, Spin Only, Outdoor, Denim, Steam Sanitize, Steam Allergen, Steam Normal, Power Steam, Steam Whites, Steam Bulky, Power Rinse | | | |
| 15 Options | Speed, Drum L | Presoak, Extra Rinse, My Cycles, Delay End, Smart Monitor, Super Speed, Drum Light, Child Lock, AI Pattern, Self Diagnosis, Volume, Calibration, Wi-Fi, Language, Factory Reset | | | |
| 5 Temperature Settings | Extra Hot, Ho | Extra Hot, Hot, Warm, Cold, Tap Cold | | | |
| 5 Spin Settings | Extra High, H | Extra High, High, Medium, Low, Extra Low | | | |
| 5 Soil Settings | Extra Heavy, | Extra Heavy, Heavy, Normal, Light, Extra Light | | | |
| | Dryer Cycle | s/Settings | | | |
| 16 Preset Drying Cycles | Activewear, Be | Eco Normal, Normal, Heavy Duty, Towels, Perm Press, Activewear, Bedding, Delicates, Wool, Sanitize, Shirts, Denim, Time Dry, Air Fluff, Small Load, Rack Dry | | | |
| 13 Options | Drum Light, Ch | Damp Alert, Wrinkle Prevent, My Cycles, Smart Monitor, Eco Dry, Drum Light, Child Lock, Volume, Al Pattern, Wi-Fi, Language, Vent Blockage Test, Factory Reset | | | |
| 5 Temperature Settings | High, Medium | High, Medium, Medium Low, Low, Extra Low | | | |
| 5 Drying Levels | Very Dry, Mor | Very Dry, More Dry, Normal Dry, Less Dry, Damp Dry | | | |
| Ratings | | Flectric | al Recu | irements | |
| Washer | W | asher | | Dryer | |
| | | | | , | |

*Available on Android and iOS devices. A Wi-Fi connection and a Samsung account are required. Only monitoring enabled on Gas dryers for safety reasons. **20-year warranty limited to the Digital Inverter Motor purchased on 7/1/2022 or later. Purchase receipt indicating purchase date required for a claim. Additional restrictions and limitations apply, see warranty for details.

120 V / 60 Hz

15 Amps

120 V / 60 Hz

15 Amps

CEE Tier 3

IMEF = 3.10

IWF = 2.9

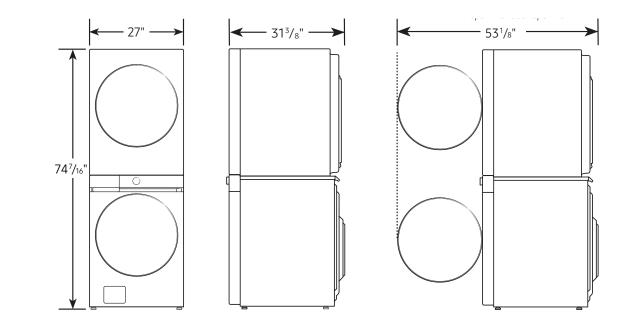
94 kWh/yr

SAMSUNG

WH46DBH100GW

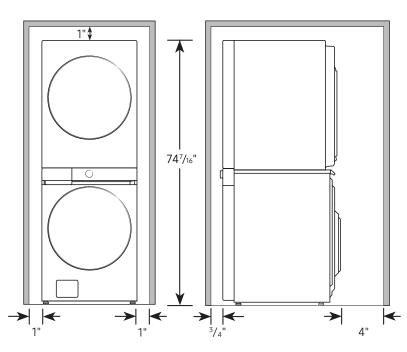
Bespoke AI Laundry Hub[™] 4.6 cu. ft. Large Capacity Single Unit Washer with Steam Wash and 7.6 cu. ft. Gas Dryer in White

Dimensions

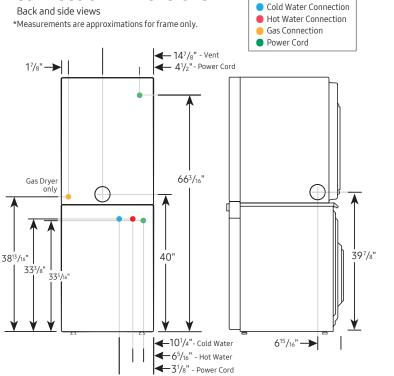


Alcove or Closet Installation

The front of the alcove or closet must have two unobstructed air openings for a combined minimum total area of 72 in. $^{\rm 2}$



Connection Dimensions*



LEGEND:

Actual color may vary. Design, specifications, and color availability are subject to change without notice. Non-metric weights and measurements are approximate. ©2025 Samsung Electronics America, Inc., 85 Challenger Road, Ridgefield Park, NJ 07660. Tel: 800-SAMSUNG. samsung.com. Samsung is a registered trademark of Samsung Electronics Co., Ltd.