# **DVE45R6300V**

# SAMSUNG

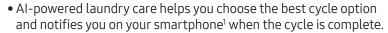
# Samsung Smart Front Load Electric Dryer with Steam Sanitize+

7.5 cu. ft. Capacity DOE



# **Signature Features**

# Bixby Enabled 🛜



### Steam Sanitize+

• The Steam Sanitize+ cycle removes 99.9% of germs and bacteria, over 95% of pollen, and kills 100% of dust mites<sup>2</sup>. Multi-Steam Technology steams away wrinkles, odors, and static.

# **Sensor Dry**

• Automatically optimizes the time and temperature of your drying cycle to protect your clothes from heat damage, while avoiding excess energy use.

# **Available Colors**



Fingerprint Resistant Black Stainless Steel (shown)



Champagne



White







Steam Sanitize+

## **Features**

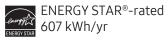
- Bixby Enabled 🛜
- Steam Sanitize+
- Sensor Dry
- Vent Sensor
- Interior Drum Light
- 12 Preset Drying Cycles
- 10 Additional Drying Options
- 5 Temperature Levels
- 4-Way Venting
- Dual Heaters
- Reversible Crystal Blue Door
- LED Display: Ice Blue

# Convenience

- Child Lock
- Lint Filter Indicator



# Rating



<sup>&</sup>lt;sup>1</sup>The Samsung SmartThings application is required and available on Android and iOS devices. A Wi-Fi connection is required. User will be solely responsible for any consequence(s) that may result, including but not limited to any damage or harm caused by incorrect information provided by the user. The recommended drying cycle is only based on time and may not be appropriate based on the type of fabrics or stain level of the articles being washed.

<sup>&</sup>lt;sup>2</sup>Based on internal testing and independently verified by Intertek. Individual results may vary.

<sup>&</sup>lt;sup>3</sup> ADA Compliant when using a Samsung 27" wide riser (WE272NV or WE272NW).

# **DVE45R6300V**

# SAMSUNG

# Samsung Smart Front Load Electric Dryer with Steam Sanitize+

7.5 cu. ft. Capacity DOE

# **Installation Specifications**

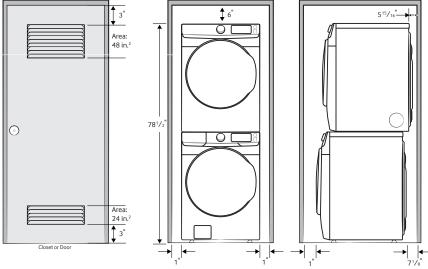
If the washer and dryer are installed together or the dryer alone, the closet front must have two unobstructed air openings for a combined minimum total area of 72-inch² (see stacked build below). Your washer alone does not require a specific air opening.

### 1. Alcove or closet installation

Minimum Clearance for Closet and Alcove Installations:

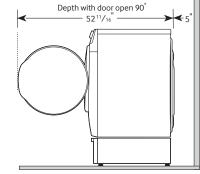
# Recessed Area Side View Confined 1" 311/2" 1" 5"

# 2. With stacked washer and dryer



# **Dimensions**





## 4-Way Venting

# 12 Preset Drying Cycles:

Refresh, Steam Sanitize+, Normal, Heavy Duty, Permanent Press, Active Wear, Bedding, Delicates, Time Dry, Air Fluff, Quick Dry, Downloaded

# 10 Additional Drying Options:

Damp Alert, Wrinkle Prevent, Smart Control, Adjust Time (Up), Adjust Time (Down), Eco Dry, Drum Light, Child Lock, Smart Care, Alarm Off

## 5 Temperature Levels:

High, Medium High, Medium, Medium Low, Low

# 5 Dry Levels:

More Dry, Normal-More Dry, Normal Dry, Normal-Less Dry, Less Dry

### Warranty

One (1) Year Parts and Labor

# Product Dimensions & Weight (WxHxD)

Dimensions: 27" x  $38^{3}/_{4}$ " x  $31^{1}/_{2}$ "

Weight: 123 lbs

### Shipping Dimensions & Weight (WxHxD)

Dimensions:  $29^{3}/_{8}$ " x  $42^{9}/_{16}$ " x  $33^{1}/_{2}$ "

Weight: 130 lbs

Electric Fingerprint Resistant Black Stainless Steel	Model # DVE45R6300V	<b>UPC Code</b> 887276300467
Champagne White	DVE45R6300C DVE45R6300W	887276331638 887276300474
<b>Gas</b> Fingerprint Resistant Black Stainless Steel	DVG45R6300V	887276300504
Champagne White	DVG45R6300C DVG45R6300W	887276331645 887276300511
Matching Washer Fingerprint Resistant Black Stainless Steel	WF45R6300AV	887276299488
Champagne White	WF45R6300AC WF45R6300AW	887276331461 887276299495
Pedestal Fingerprint Resistant Black Stainless Steel	WE402NV	887276310145
Champagne White	WE402NC WE402NW	887276310121 887276310152
<b>Accessories</b> Stacking Kit	SKK-7A	887276146423

<sup>\*</sup>Required spacing (External exhaust elbow may require additional space.)