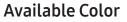
NE63D6711SR

Smart Freestanding Electric Range 6.3 cu. ft. with Air Fry, Convection+, and Griddle

SAMSUNG





Stainless Steel NE63D6711SR

Features

- Air Fry, Tray Included
- Convection+
- Aluminum Griddle
- Fingerprint Resistant
- LED Display
- Self & Steam Clean
- Storage Drawer

Convenience

- Wi-Fi Connectivity
- Voice-Enabled
- Convection Auto Conversion
- Self & Steam Clean
- Hidden Bake Element
- Child Safety Lock
- Delay Start
- Auto Oven Light
- Kitchen Timer
- Sabbath Mode

Specifications

Electric Ceramic Cooktop

- Right Front: 6"/9"/12" 3,000W
- Left Front: Bridge 1,800W
- Right Rear: 6" 1,200W
- Left Rear: Bridge 1,800W (+ Bridge Center 800W)
- Center: 6" Warming Zone (100W)

Oven

- Capacity: 6.3 cu. ft.
- Convection Element/Heater
- Convection Bake
- Convection Roast
- Bake
- Variable Broil: Low/High
- Air Fry
- Keep Warm
- Bread Proof
- Dehydrate

Dimensions

Oven Interior Dimensions (WxHxD) Dimensions: $24^{13}/_{16}$ " x $22^{7}/_{16}$ " x $19^{3}/_{4}$ "

Product Dimensions (WxHxD) Dimensions: 29¹⁵/₁₆" x 46⁵/₁₆" - 47¹/₁₆" (Adj.) x 28¹¹/₁₆" Weight: 163.8 lbs

Shipping Dimensions & Weight (WxHxD) Dimensions: $33^{1}/_{16}$ " x $50^{9}/_{16}$ " x $30^{5}/_{16}$ " Weight: 187.4 lbs

Warranty

One (1) Year Parts and Labor

UPC

Finish	Model #	UPC Code
Stainless Steel	NE63D6711SR	887276906713

Rating



ENERGY STAR® Rated: 195 kWh/yr

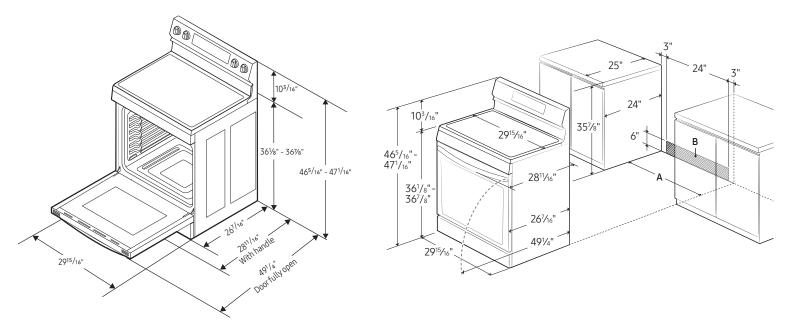


NE63D6711SR

SAMSUNG

Smart Freestanding Electric Range 6.3 cu. ft. with Air Fry, Convection+, and Griddle

Installation Specifications



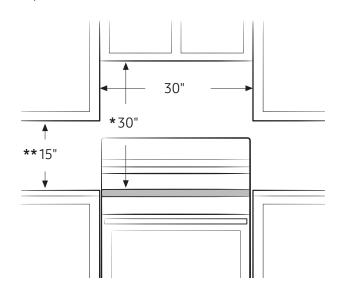
A: Cabinet opening min 30"

B: Acceptable electrical outlet area

IMPORTANT: If your cabinets are over $36^{3}/4^{"}$ high, you must install this range on a hard, heat resistant support that raises the surface of the range so that it is about even with the countertop.

Electrical Requirements

240V/208V/60 Hz 40 Amps



- * 30" minimum clearance between the top of the cooking surface and the bottom of an unprotected wood or metal cabinet; or 24" minimum when the bottom of the wood or metal cabinet is protected by not less than ¼" of flame retardant millboard covered with not less than no.28 MSG sheet steel, 0.015" stainless steel, 0.024" aluminum, or 0.020" copper.
- ******15" minimum between the countertop and the adjacent cabinet bottom.

IMPORTANT: Consult with Installation Manual for detailed instructions before installing. All ranges must be installed with the Anti-Tip device that is included.