

S90C *Dimensions in millimeters (+ / - 0.1 mm)

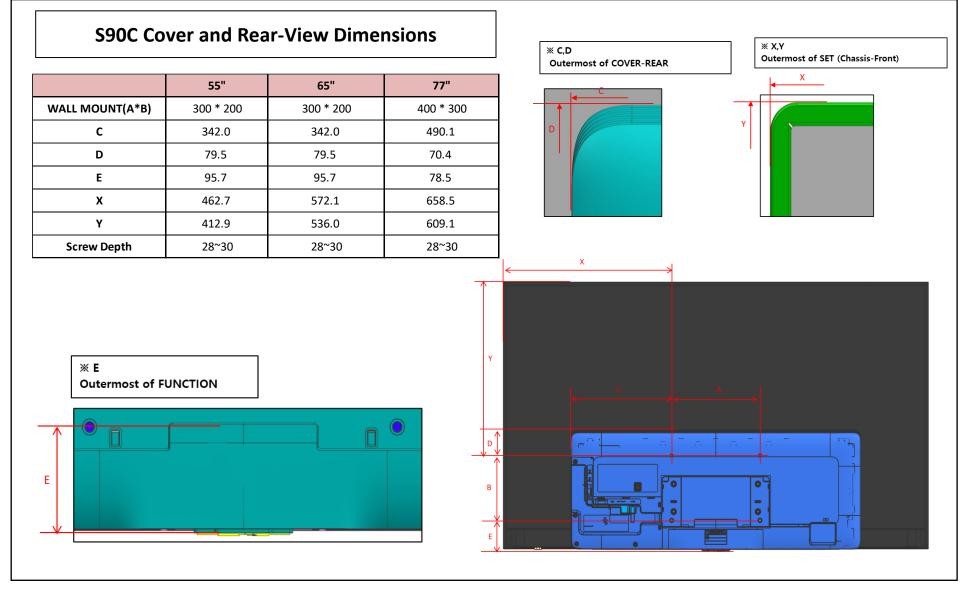
		S90C Set	Dimension		
<u>→</u> <		55"	65"	77"	
	SET(With stand) (W * H * D)	1225.4 * 773.5 * 265.9	1444.3 * 896.6 * 265.9	1718.5 * 1058.9 * 359.8	
$\longrightarrow \stackrel{D1}{\leftarrow}$	SET(Without stand) (W * H2(H1) * D1(D2))	1225.4 * 708.6(703.2) * 39.9(41.0)	1444.3 * 831.7(826.4) * 39.9(41.0)	1718.5 * 987.6(981.6) * 44.9(45.9)	
* D1: Excludes LOGO (Representative Dimension) * D2: Includes LOGO	Front Opening Area (A * B * C)	1221.7 * 690.9 * 1403.5	1440.6 * 814.0 * 1654.7	1713.6 * 968.5 * 1968.4	
	Wall Mount (a * b)	300.0*200.0 300.0*200.0		400.0 * 300.0	
	Packing Out (W * H * D)	1385 * 833 * 153	1617 * 950 * 160	1890 * 1182 * 192	
	Net Weight (With stand) Kg	18.2	23.1	37.8	
	Net Weight (Without stand) Kg	16.2	21.1	35.1	
	Gross Weight Kg	24.4	30.9	49.1	
A A C B H1 H2 H2 H1 H2 H1 H2 H2 H1 H2 H1 H2 H1 H2 H1 H2 H1 H2 H1 H2 H1 H2 H1 H2 H1 H2 H1 H2 H1 H2 H1 H1 H2 H1 H1 H2 H1 H1 H1 H1 H1 H1 H1 H1 H1 H1	Н2 Н1				

SAMSUNG IS NOT RESPONSIBLE FOR INACCURACIES. FOR CRITICAL INSTALLATIONS, IT IS STRONGLY RECOMMENDED TO CONFIRMI ALL MEASURES BY USING AN ACTUAL SAMPLE MODEL INTENDED FOR A SPECIFIC INSTALLATION.



S90C

*Dimensions in millimeters (+ / - 0.1 mm)

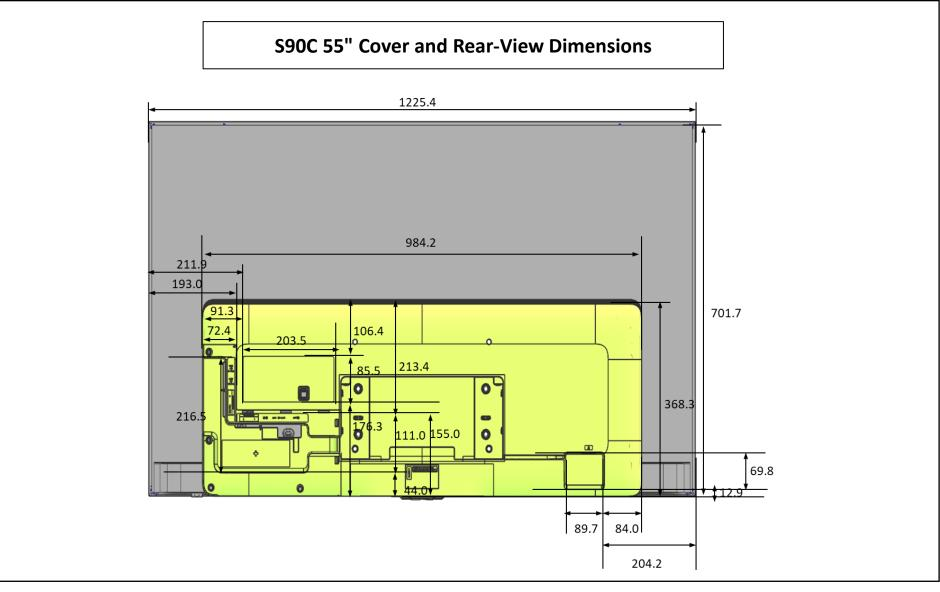


SAMSUNG IS NOT RESPONSIBLE FOR INACCURACIES. FOR CRITICAL INSTALLATIONS, IT IS STRONGLY RECOMMENDED TO CONFIRMI ALL MEASURES BY USING AN ACTUAL SAMPLE MODEL INTENDED FOR A SPECIFIC INSTALLATION.



S90C

*Dimensions in millimeters (+ / - 0.1 mm)

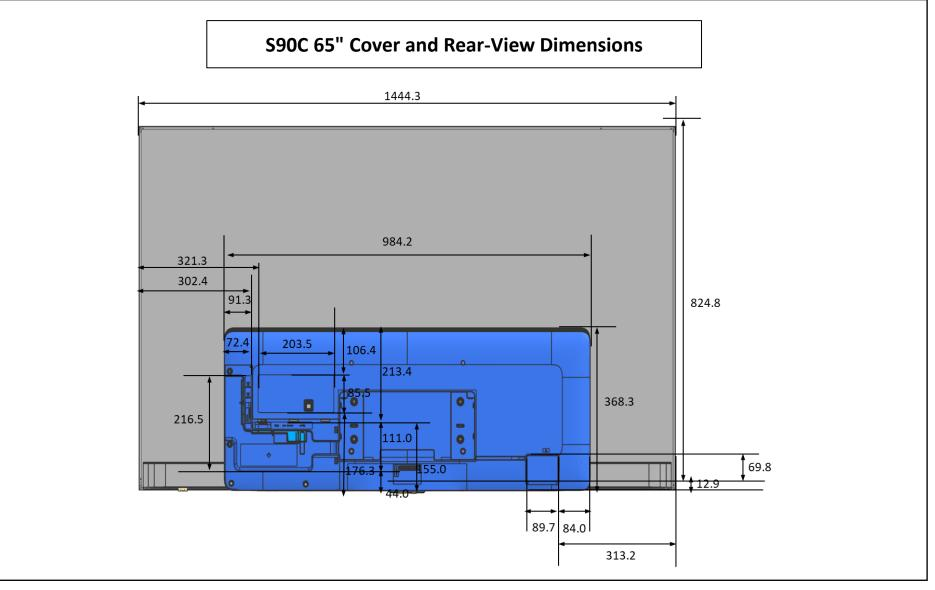


SAMSUNG IS NOT RESPONSIBLE FOR INACCURACIES. FOR CRITICAL INSTALLATIONS, IT IS STRONGLY RECOMMENDED TO CONFIRMI ALL MEASURES BY USING AN ACTUAL SAMPLE MODEL INTENDED FOR A SPECIFIC INSTALLATION.



S90C

*Dimensions in millimeters (+ / - 0.1 mm)

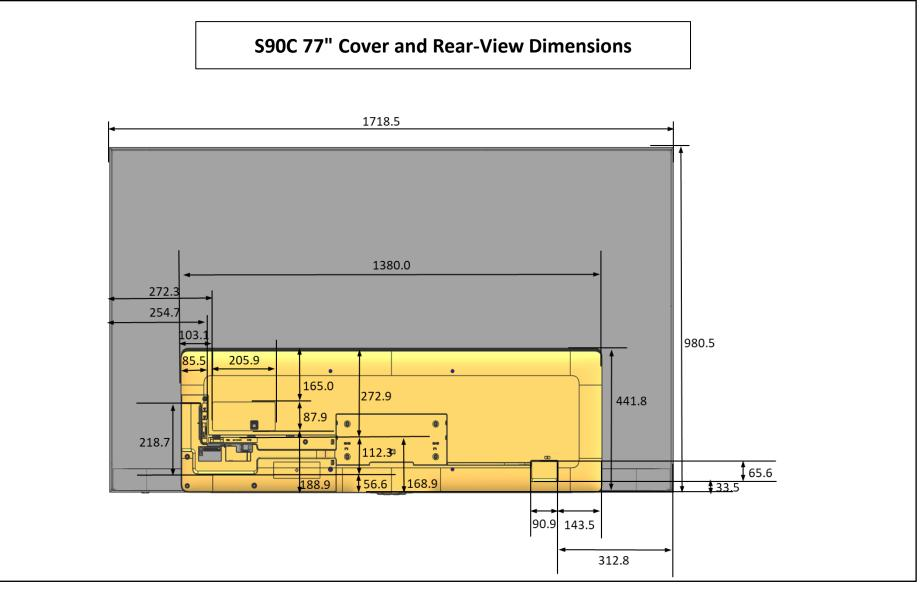


SAMSUNG IS NOT RESPONSIBLE FOR INACCURACIES. FOR CRITICAL INSTALLATIONS, IT IS STRONGLY RECOMMENDED TO CONFIRMI ALL MEASURES BY USING AN ACTUAL SAMPLE MODEL INTENDED FOR A SPECIFIC INSTALLATION.





*Dimensions in millimeters (+ / - 0.1 mm)

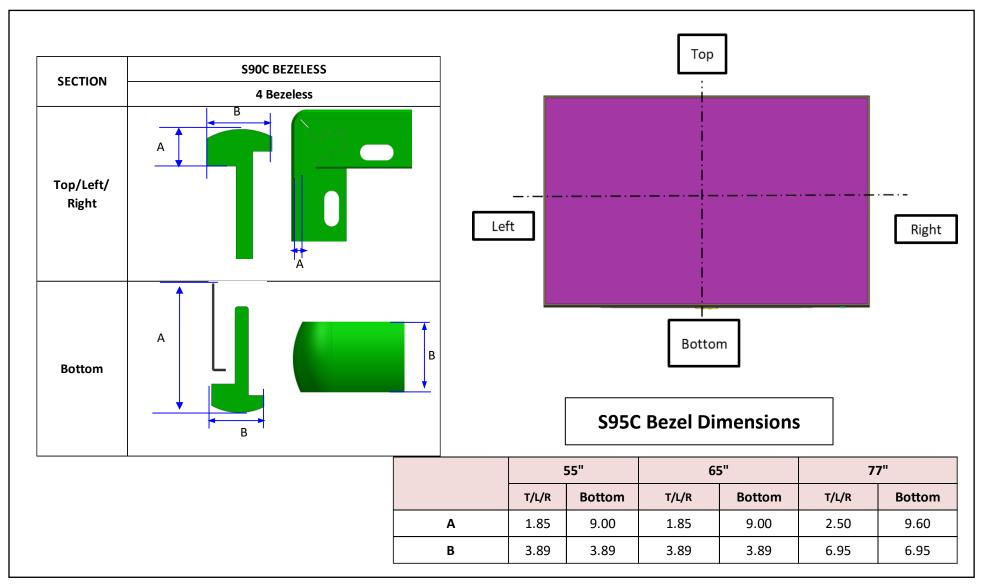


SAMSUNG IS NOT RESPONSIBLE FOR INACCURACIES. FOR CRITICAL INSTALLATIONS, IT IS STRONGLY RECOMMENDED TO CONFIRMI ALL MEASURES BY USING AN ACTUAL SAMPLE MODEL INTENDED FOR A SPECIFIC INSTALLATION.



S90C

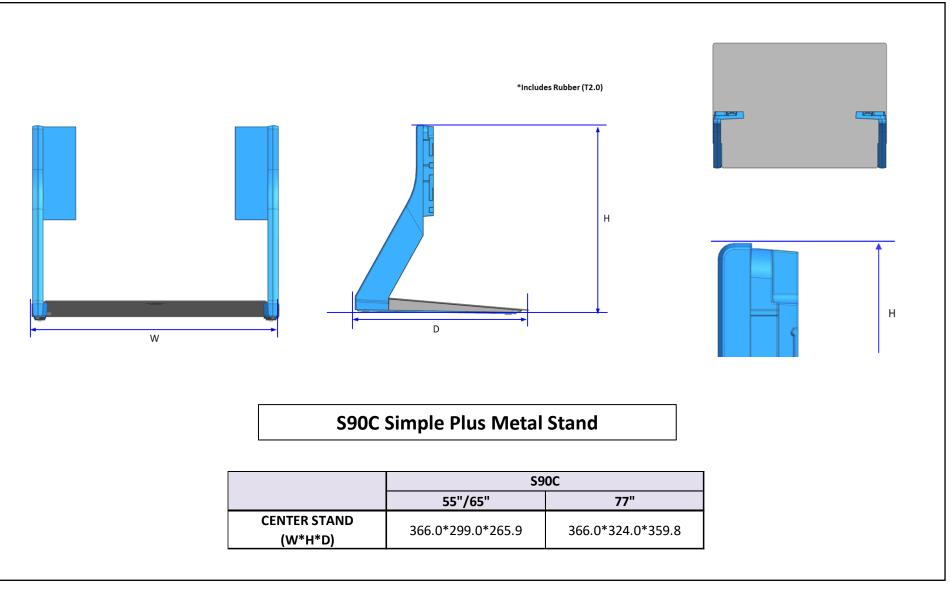
*Dimensions in millimeters (+ / - 0.1 mm)



SAMSUNG IS NOT RESPONSIBLE FOR INACCURACIES. FOR CRITICAL INSTALLATIONS, IT IS STRONGLY RECOMMENDED TO CONFIRMI ALL MEASURES BY USING AN ACTUAL SAMPLE MODEL INTENDED FOR A SPECIFIC INSTALLATION.



S90C *Dimensions in millimeters (+ / - 0.1 mm)

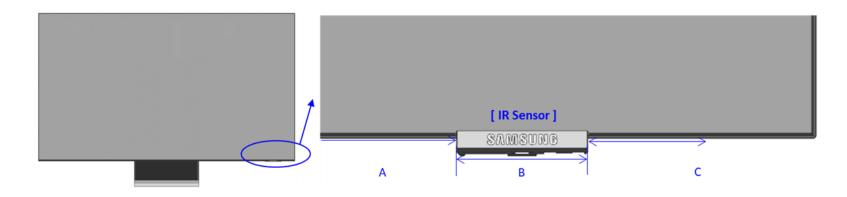


SAMSUNG IS NOT RESPONSIBLE FOR INACCURACIES. FOR CRITICAL INSTALLATIONS, IT IS STRONGLY RECOMMENDED TO CONFIRM ALL MEASUREMENTS USING THE SPECIFIC TV TO BE INSTALLED.



S90C *Dimensions in millimeters (+ / - 0.1 mm)

2023 New Model IR Sensor Information



Product Series	Corios	Inch	ltom	Sensor	DIMENSION		
	Inch	Item	Position	А	В	С	
OLED	S90C	77	QN77S90CAFXZA	Center	816	91.4	816
		65	QN65S90CAFXZA	Center	676.4	91.4	676.4
		55	QN55S90CAFXZA	Center	567	91.4	567