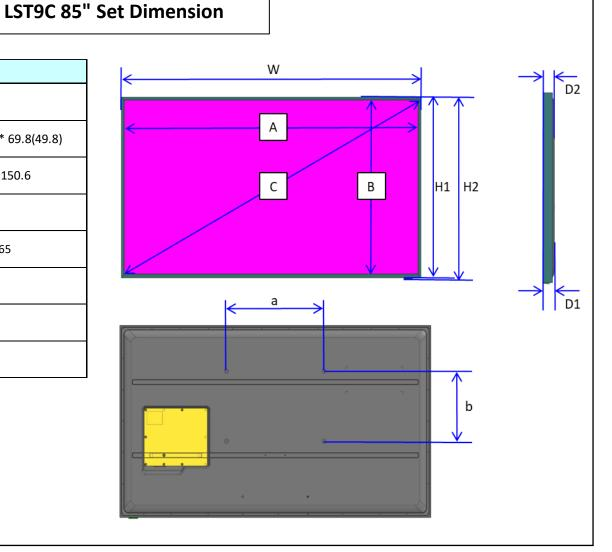


*Dimensions in millimeters (+ / - 0.1 mm)

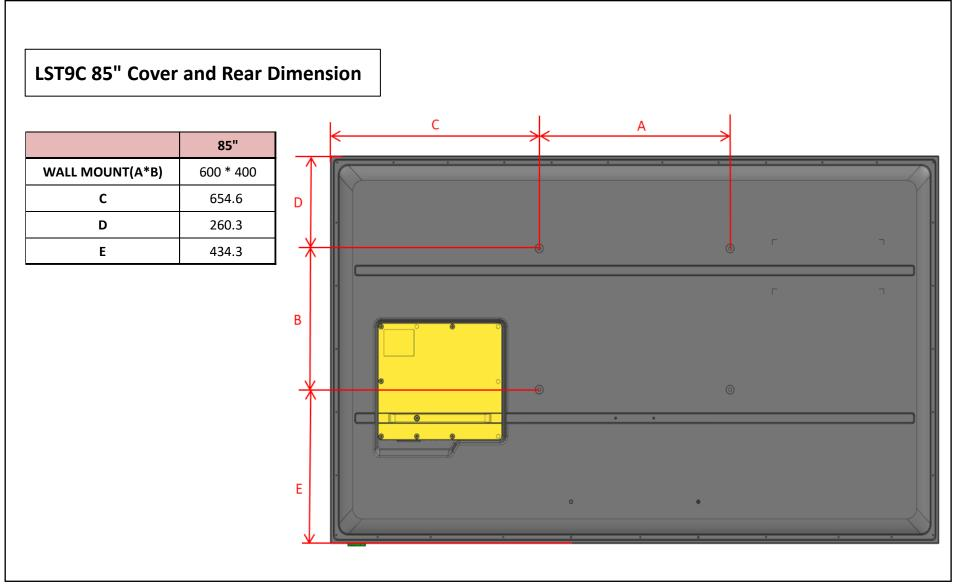
| | 85" | | | |
|---|--------------------------------------|--|--|--|
| SET(With stand) (W * H * D) | N/A | | | |
| SET(Without stand) (W * H1(H2) * D1(D2)) | 1913.8 * 1099.2(1104.8) * 69.8(49.8) | | | |
| Front Opening Area (A * B * C) | 1874.0 * 1055.0 * 2150.6 | | | |
| Wall Mount (a * b) | 600 * 400 | | | |
| Packing Out (W * H * D) | 2087 * 1256 * 265 | | | |
| Net Weight (With stand) Kg | N/A | | | |
| Net Weight (Without stand) Kg | 58.2 | | | |
| Gross Weight Kg | 73.3 | | | |



SAMSUNG IS NOT RESPONSIBLE FOR INACCURACIES. FOR CRITICAL INSTALLATIONS, IT IS STRONGLY RECOMMENDED TO CONFIRMI ALL MEASURES BY USING AN ACTUAL SAMPLE MODEL INTENDED FOR A SPECIFIC INSTALLATION.



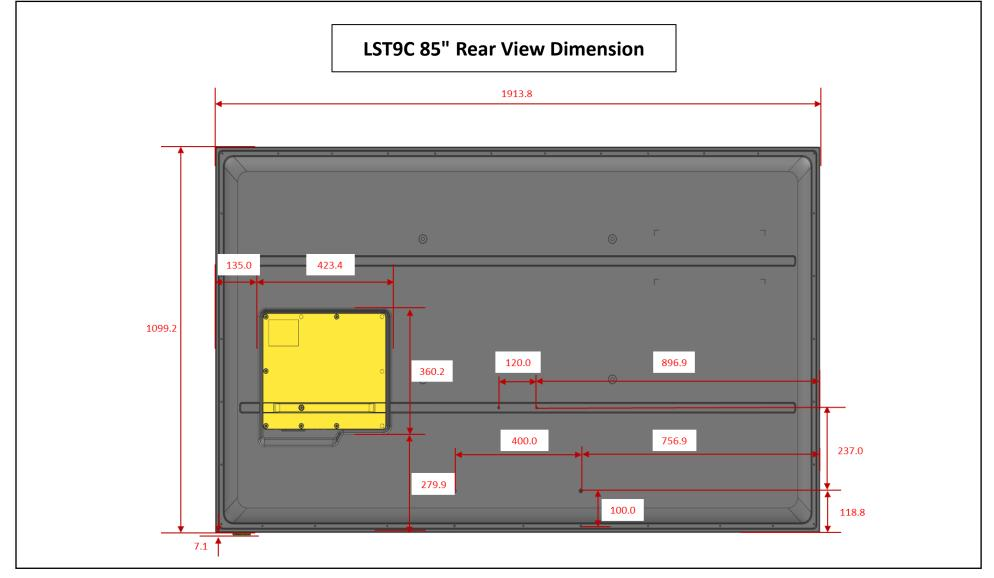
*Dimensions in millimeters (+ / - 0.1 mm)



SAMSUNG IS NOT RESPONSIBLE FOR INACCURACIES. FOR CRITICAL INSTALLATIONS, IT IS STRONGLY RECOMMENDED TO CONFIRMI ALL MEASURES BY USING AN ACTUAL SAMPLE MODEL INTENDED FOR A SPECIFIC INSTALLATION.



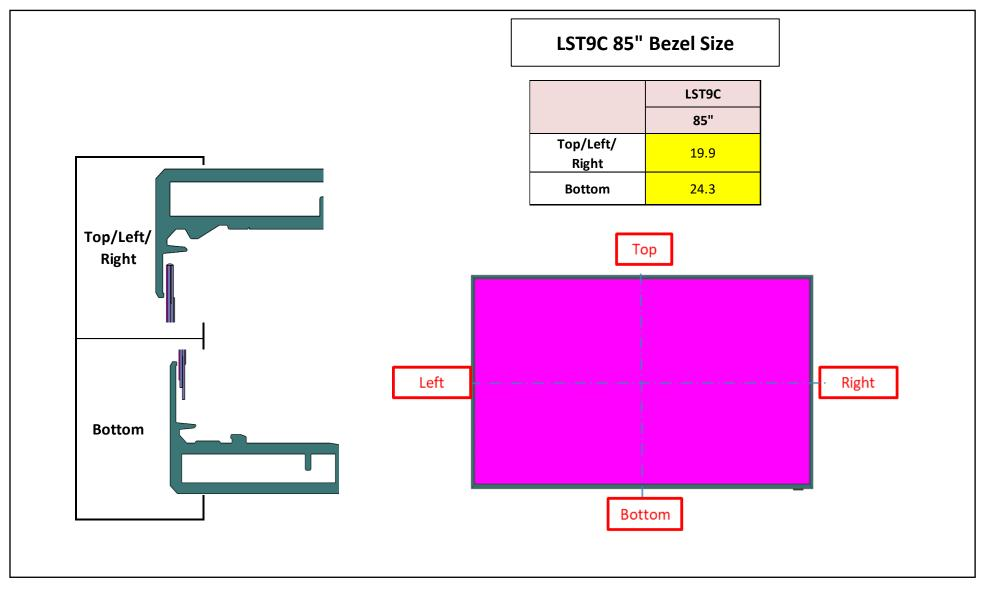
*Dimensions in millimeters (+ / - 0.1 mm)



SAMSUNG IS NOT RESPONSIBLE FOR INACCURACIES. FOR CRITICAL INSTALLATIONS, IT IS STRONGLY RECOMMENDED TO CONFIRMI ALL MEASURES BY USING AN ACTUAL SAMPLE MODEL INTENDED FOR A SPECIFIC INSTALLATION.



*Dimensions in millimeters (+ / - 0.1 mm)

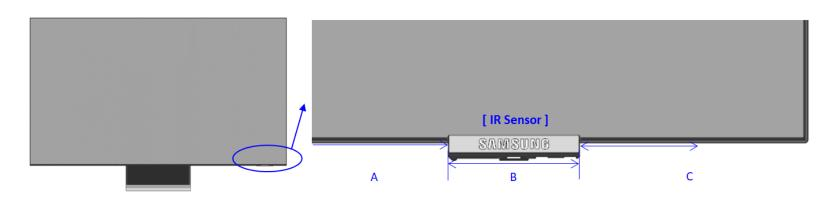


SAMSUNG IS NOT RESPONSIBLE FOR INACCURACIES. FOR CRITICAL INSTALLATIONS, IT IS STRONGLY RECOMMENDED TO CONFIRMI ALL MEASURES BY USING AN ACTUAL SAMPLE MODEL INTENDED FOR A SPECIFIC INSTALLATION.



*Dimensions in millimeters (+ / - 0.1 mm)





| Product Series | Carias | lungh | ltere | Sensor | DIMENSION | | |
|----------------|---------|-------|----------------|--------|-----------|------|------|
| | Inch | Item | Position | А | В | С | |
| | Terrace | 85 | QN85LST9CAFXZA | Right | 1801.9 | 57.6 | 54.3 |